

Transurban Holdings Limited

Transurban International Limited

Transurban Holding Trust





Transurban Board

Chair and Independent Non-executive Director



Lindsay Maxsted

Director and Chief Executive Officer



Scott Charlton



Fiona Last

Independent Non-executive Directors



Marina Go



Patricia Cross



Rob Whitfield



Terry Bowen



Mark Birrell



Jane Wilson



Craig Drummond



Peter Scott



Tim Reed

Election and re-election of Directors



Marina Go



Peter Scott

New chair



Craig Drummond

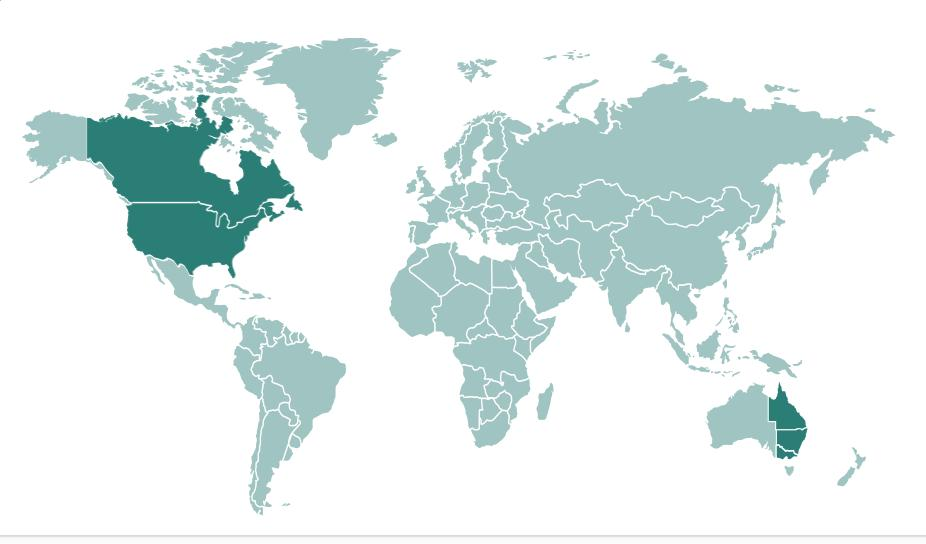


Transurban growth

21
assets

3 countries


9.7M customers



Queensland

As unknikilkinninkiningar LSCHER ES

Canada



Express Lanes



WestConnex



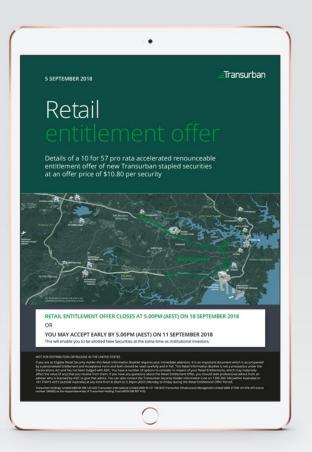
NorthConnex



Support from investors



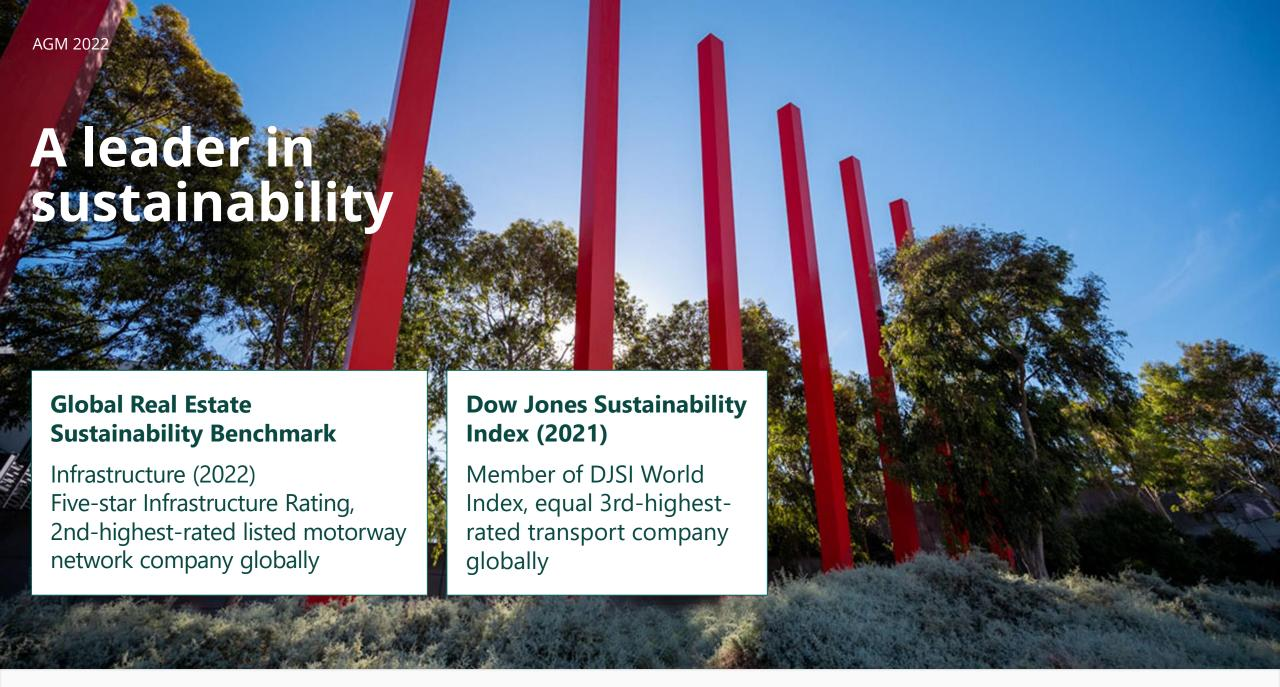






Evolution of our business





Financial results FY22

Average daily traffic

21

Toll revenue*

EBITDA*

\$2.6B \$1.9B \$1.5B

Free cash

*Proportional results

FY22 distribution

41.0¢

per security

More than

\$1.25B

paid to security holders

Distribution guidance

53.0¢



increase on FY22

per security



M4-M8 link—next critical stage of WestConnex





West Gate Tunnel Project— on track

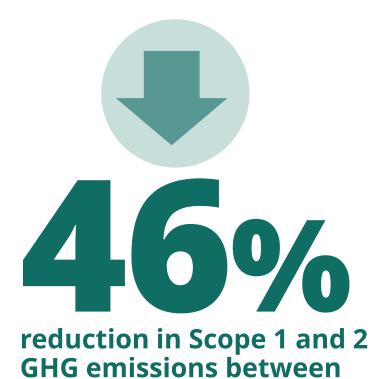


WestConnex M4-M8 link

West Gate Tunnel Project










FY21 and FY22

Sustainability ratings for M2 and West Gate Tunnel Project




Eco-driving trial

5.5% reduction in GHG emissions

700,000 kilometres travelled



Understanding climate-related risks







Strongest traffic result yet

MARKET	CHANGE VS SEPTEMBER 19
Sydney	18.2%
Melbourne ¹	(7.7%)
Brisbane	7.6%
North America	(4.4%)
Group	4.9%
Sydney (like for like basis) ²	0.6%

SEPTEMBER 22

^{2.} ADT % change vs September 19 excludes new assets M8/M5 East (which opened/commenced tolling on 5 July 2020) and NorthConnex (which opened on 31 October 2020).



^{1.} CityLink traffic reported as average daily transactions ('000).



16% use toll roads to commute

3.5

average number of days travelling to work

changed their commute, most switched from public transport to private vehicles

AGM 2022

Workday travel-time savings

323,000

hours



Record volume of large vehicle traffic



Traffic: Q1 FY23 vs Q1 FY20 (Australia)

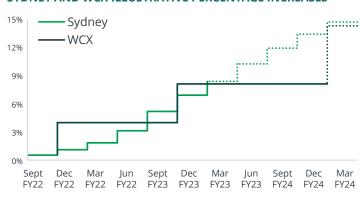


Inflationlinked toll escalations

ABS AND RBA ANNUALISED INFLATION-ACTUAL AND FORECAST



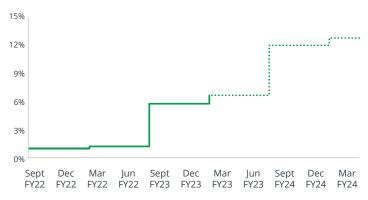
SYDNEY AND WCX ILLUSTRATIVE PERCENTAGE INCREASES



MELBOURNE ILLUSTRATIVE PERCENTAGE INCREASES



BRISBANE ILLUSTRATIVE PERCENTAGE INCREASES




Refer to Transurban September quarter 2022 update ASX announcement for additional detail


Unique capability and expertise



Using data to improve road safety



Enhancing customer experience



Estimated Population growth by 2041

in Sydney

22% 40%+ in south-west **Sydney**



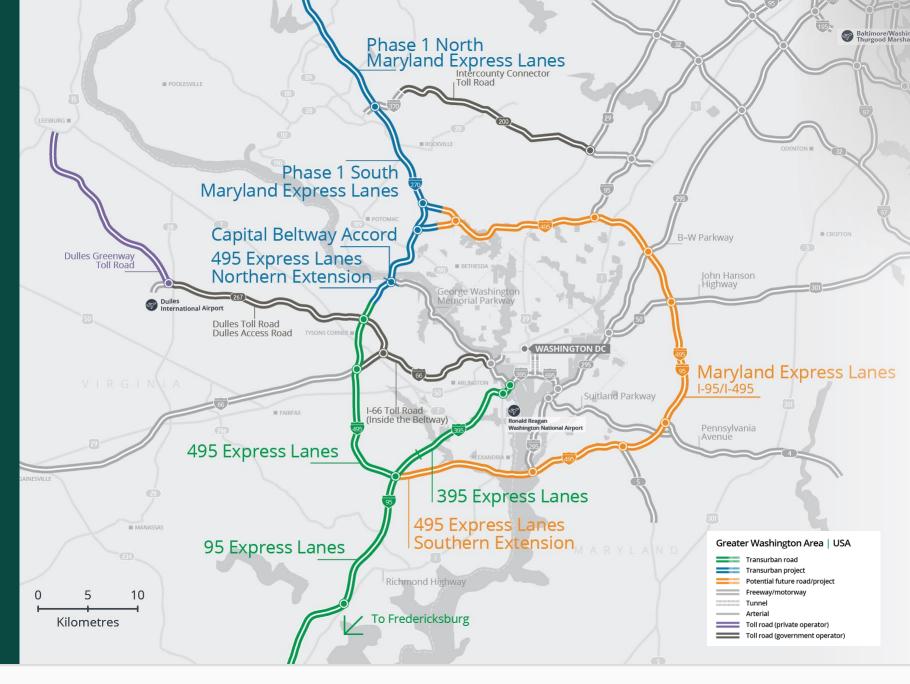
M7 heatmap—southbound pm travel



Western Sydney Airport



Expanding our Express Lanes network



Express Lanes economic benefits

Estimated

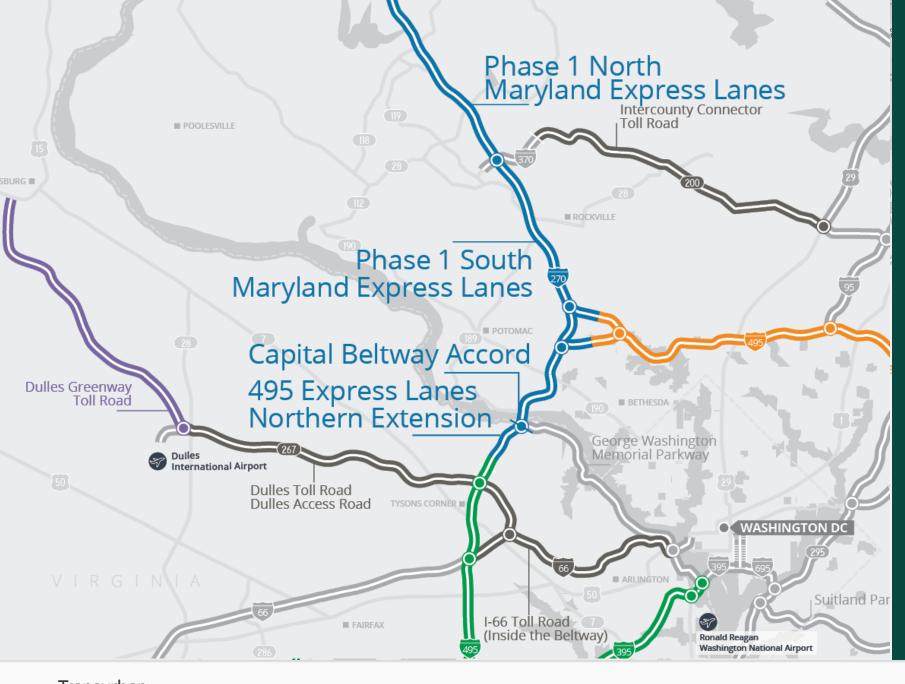
USS8B in economic benefits

and

53,000

jobs by 2025





Phase 1
South
Maryland
Express
Lanes
project

Opportunity and delivery pipeline

	REGION	PROJECTS IN DELIVERY AND POTENTIAL OPPORTUNITIES ¹	EXPECTED DELIVERY ³	NEXT 5 YEARS	5+ YEARS
	Sydney	WestConnex M4-M5 Link	2023		
		Rozelle Interchange	2024		
		M7-M12 integration and delivery	Early development		
		Western Harbour Tunnel and Sydney Harbour Tunnel potential monetisation			Ø
		M6 potential monetisation			0
		Beaches Link potential monetisation			0
	Melbourne	West Gate Tunnel Project	2025		
		North East Link potential monetisation			0
Montreal	Brisbane	Gateway Motorway widening		0	
reater	7	Logan Motorway widening		Ø	
/ashington Area		Broader road enhancements including in relation to Brisbane 2032 ²			0
	North America	Fredericksburg Extension	2023		
		495 Northern Extension	2025		
	2 1 1	Maryland Express Lanes - Phase 1	Early development	0	
7-5/00	and for	Capital Beltway Accord		Ø	
		Express Lanes enhancements and/or extensions		Ø	
	Mary	Future traditional toll road and Express Lanes acquisition opportunities		Ø	Ø
		Maryland Express Lanes Project future phases			0
-5		Future opportunities in Quebec		0	
1 3		Brisbane Sydney			

^{1.} No assurance can be given that these potential opportunities will eventuate on the timetable outlined or at all, or that Transurban will be able to participate in them. Transurban's ability to participate in any future projects or acquisitions will be subject to, among other things, applicable government processes and the receipt of relevant regulatory approvals.

Melbourne

^{3.} On a calendar year basis.

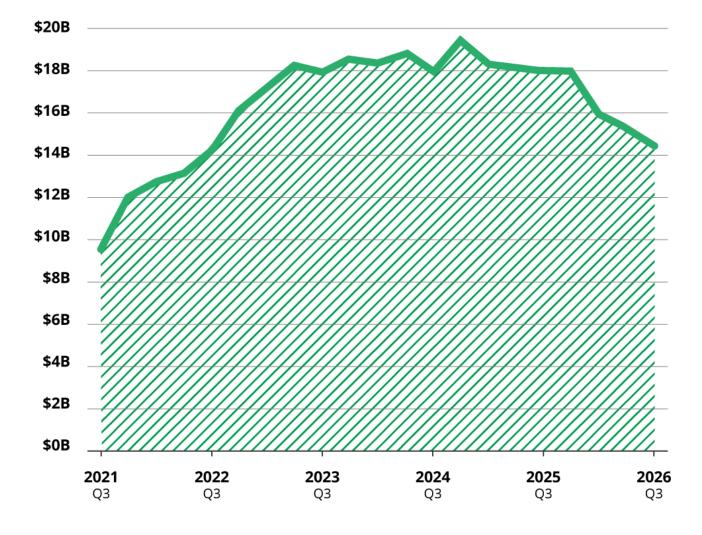


^{2.} Transurban is not a sponsor of the Olympic Games, any Olympic Committees or teams.

Australian infrastructure development pipeline to peak in 2024

Source: Infrastructure Partnerships Australia

Estimated expenditure per quarter





Developing the skills pipeline





Preparing for future transport technologies



